Zeitschrift: Mitteilungen der Schweizerischen Entomologischen Gesellschaft =

Bulletin de la Société Entomologique Suisse = Journal of the Swiss

Entomological Society

Herausgeber: Schweizerische Entomologische Gesellschaft

Band: 73 (2000)

Heft: 1-2

Artikel: The complex of parasitoids of the feeding larvae of Cydia pomonella L.

(Lep. : Tortricidae)

Autor: Diaconu, Alecu / Pisic, Constantin / Andriescu, Ionel

DOI: https://doi.org/10.5169/seals-402769

Nutzungsbedingungen

Die ETH-Bibliothek ist die Anbieterin der digitalisierten Zeitschriften auf E-Periodica. Sie besitzt keine Urheberrechte an den Zeitschriften und ist nicht verantwortlich für deren Inhalte. Die Rechte liegen in der Regel bei den Herausgebern beziehungsweise den externen Rechteinhabern. Das Veröffentlichen von Bildern in Print- und Online-Publikationen sowie auf Social Media-Kanälen oder Webseiten ist nur mit vorheriger Genehmigung der Rechteinhaber erlaubt. Mehr erfahren

Conditions d'utilisation

L'ETH Library est le fournisseur des revues numérisées. Elle ne détient aucun droit d'auteur sur les revues et n'est pas responsable de leur contenu. En règle générale, les droits sont détenus par les éditeurs ou les détenteurs de droits externes. La reproduction d'images dans des publications imprimées ou en ligne ainsi que sur des canaux de médias sociaux ou des sites web n'est autorisée qu'avec l'accord préalable des détenteurs des droits. En savoir plus

Terms of use

The ETH Library is the provider of the digitised journals. It does not own any copyrights to the journals and is not responsible for their content. The rights usually lie with the publishers or the external rights holders. Publishing images in print and online publications, as well as on social media channels or websites, is only permitted with the prior consent of the rights holders. Find out more

Download PDF: 08.08.2025

ETH-Bibliothek Zürich, E-Periodica, https://www.e-periodica.ch

The complex of parasitoids of the feeding larvae of *Cydia pomonella* L. (Lep.: Tortricidae)

ALECU DIACONU¹, CONSTANTIN PISICĂ², IONEL ANDRIESCU² & AUREL LOZAN³

By rearing of active caterpillars (in the feeding process) of *Cydia pomonella* L., collected in 1996 from two ecosystems around the city of Iași (Romania), 5 hymenopteran species were obtained as primary parasitoids: *Pristomerus vulnerator* Panz., *Liotryphon crassisetus* Thoms., *L. punctulatus* Ratzb. (Ichneumonidae), *Ascogaster quadridentata* Wesm. and *Microdus rufipes* Nees (Braconidae). 2 species were recorded as secondary parasitoids: *Perilampus tristis* Mayr (Perilampidae) and *Baryscapus talitzkii* (Kost.) (Eulophidae). *P. vulnerator* is the most important component of this parasitic complex, both by its presence and by the high values of the parasitism ratio (9.2–28.1% recorded in Iași-Şorogari and 3.3–5.5% in the Iași-city). *P. tristis* was obtained from *P. vulnerator*, *A. quadridentata* and *M. rufipes*, with *A. quadridentata* as the preferred host, the highest parasitism ratio, recorded in Iași-Şorogari, being of 66.7%.

Keywords: Apples, codling moth, active larvae, parasitoids, hyperparasitoids.

INTRODUCTION

In apple and pear orchards, the codling moth, *Cydia pomonella* L. (Lep.: Tortricidae) acquires a special economic importance, because the climatic conditions of Romania impose the application of 4–8 phytosanitary treatments in order to maintain the populations under the economic threshold of damage. The level of the attack of such a pest is higher in the intensive orchards where the high number of treatments with insecticides applied destroys, at the same time, most of the useful entomofauna.

It is generally known that the most efficient natural enemies of the codling moth are the oophagous ones, such as some parasitoid species of *Trichogramma* (Hym.: Trichogrammatidae) or some predatory species belonging to certain arthropod orders (Heteroptera, Neuroptera, Acarina, etc). Of special practical importance in increasing the biological control of this pest are the trichograms – as they can be reared at the expense of some laboratory (substitute) host eggs. However, the elaboration of some efficient biological methods for the codling moth's control should also consider the part played by the whole complex of natural enemies of this pest.

Up to now, in Romania 10 parasitoids have been recorded, including 8 ichneumonid species (*Centeterus oprimator* Grav., *Itoplectis alternans* Grav., *Liotry-phon caudatus* Ratzb., *L. crassisetus* Thoms., *L. punctulatus* Grav., *Pimpla contemplator* Müll., *P. turionellae* L., *Pristomerus vulnerator* Panz.) (Pisică, 1983; Pisică & Diaconu, 1997) and 2 braconid species (*Ascogaster quadridentata* Wesm., *Microdus rufipes* Nees) (Pătrășcanu, 1968).

¹ Institute of Biological Researches, Laboratory of Biological Control, Bd. Copou 20A, RO-6600 Iași, Romania

² "Al.I.Cuza" University, Faculty of Biology, Bd. Copou 20A, RO-6600 Iași, Romania

³ Institute of Zoology, Str. Academiei 1, MD-2028 Chişinău, Rep. Moldova

The present paper analyses the parasitoids obtained from the rearing of feeding larvae collected from attacked apples.

MATERIAL AND METHODS

In the summer and autumn of 1996, starting with July 1, attacked apples were collected before the first caterpillars started leaving the feeding place to pupate, until harvesting or until the fruits' physiological falling. The sampling was made in the city of Iaşi, situated in the northeastern part of Romania, in the Central Moldavian Plateau. One of the sampling sites, Iaşi-Şorogari, situated on the outskirts of the city, consists of a mixture of fruit bearing and forest trees, created for the consolidation of a slope against landslides. Among the most frequent species are those belonging to *Pinus*, *Malus*, *Pyrus* and *Prunus*. Fruit were also harvested in a private, small orchard, placed inside Iaşi city limits.

Dissection of the attacked fruit allowed the separation of caterpillars of various ages and their subsequent rearing on a natural diet, in glass or plastic tubes (5–10 cm in diameter and 30–40 cm long) into which the healthy fruit had been previously introduced. Also, into the tubes we introduced 1–2 bands of corrugated cardboard – acting as shelters for the caterpillars leaving the feeding place.

The caterpillars were recorded and grouped – depending on the tube diameter and their age (appraised by the length of their body, i.e. below 1 cm, between 1–1.5 cm and over 1.5 cm), 15–30 individuals in a tube. Usually, the young caterpillars were resupplied with fresh fruit – once or even twice – up to their complete development.

The rearing of caterpillars and maintenance of the corrugated cardboard shelters up to the appearance of *C. pomonella* adults or of parasitoids took place in a room where the temperature and air's relative humidity were similar to the normal ones. The caterpillars already parasitized at the moment of fruit dissection were isolated and observed until the apparition of the respective adult parasitoids.

The dynamics of the apparition of *C. pomonella* and parasitoid adults from the collected material was monitored on a daily basis, while the host's natural flight was recorded by means of traps with Atra-POM synthetic sexual pheromones.

RESULTS AND DISCUSSION

Out of the 794 active feeding *C. pomonella* caterpillars collected in 1996 we obtained 5 species of primary parasitoids belonging to the Hymenoptera. Among them 3 species belong to the Ichneumonidae and 2 species to the Braconidae.

Also, 2 species of secondary parasitoids belonging to Perilampidae and Eulophidae (Chalcidoidea), have been recorded.

The parasitoid species as well as the parasitoid-host relationships are listed in Tab.1.

Fam. ICHNEUMONIDAE

1. Liotryphon crassisetus Thoms. is a larval, solitary, ectoparasitoid species, known from this host in the European region of the former USSR (MIARTZEVA et al., 1988). We obtained $2 \ \delta \ \delta$ on 30.07.1996 from the sample taken on 15.07.1996, and $1 \ \delta$ on 18.08.1996, from the sample taken on 7.08.1996 in Iaşi-Şorogari.

The female deposits one egg inside the attacked fruit, near a caterpillar, which previously has been paralysed. The egg is 1.85–2 mm long, 0.2–0.3 in diameter, it

No.	Parasitoid	Host				
1. 2. 3.	ICHNEUMONIDAE Liotryphon crassisetus Thoms. L. punctulatus RATZB. Pristomerus vulnerator PANZ.	Cydia pomonella L. Cydia pomonella L. Cydia pomonella L.				
4. 5.	BRACONIDAE Ascogaster quadridentata WESM. Microdus rufipes NEES	Cydia pomonella L. Cydia pomonella L.				
6.	PERILAMPIDAE Perilampus tristis Mayr	Pristomerus vulnerator PANZ. Ascogaster quadridentata WESM. Microdus rufipes NEES				
7.	EULOPHIDAE <i>Baryscapus talitzkii</i> Kost.	Liotryphon crassisetus Thoms.				

Tab. 1. Parasitoid – host relationships.

is slightly curved, transparent in the beginning and turning opaque with time. The larval development is short – approximately 5 days, at an average temperature of 20–22 °C, a period in which it molts two times. However, about 20–23 days are necessary from the stage of mature larva up to the adult's apparition.

L. crassisetus is a species obtained from several Lepidoptera and also from some Coleoptera species (Aubert, 1969; Babidorich & Sharov, 1986; Fitton *et al.*, 1988; Talitzki & Kuslitzki, 1990).

The host-parasitoid relationship is new for Romania.

2. Liotryphon punctulatus RATZB. is similar to the previous species L. crassisetus in several biological, ecological, behavioural and distributional aspects. We obtained 6 $\stackrel{?}{\circ}$ on 15–20.07.1996 from the sample taken on 5.07.1996, and 3 $\stackrel{?}{\circ}$? $\stackrel{?}{\circ}$ on 16–30.08.1996 from the sample taken on 7.08.1996 in Iaşi-Şorogari.

It is known as a parasitoid of several Lepidoptera and Coleoptera species, *C. pomonella* included (Aubert, 1969; Babidorich & Sharov, 1986; Fitton *et al.*, 1988; Miartzeva *et al.*, 1988; Talitzki & Kuslitzki, 1990).

In Romania, it has previously been obtained from *Cydia molesta* Busck., *C. strobilella* L. (Lep.: Tortricidae) and *Biorrhiza pallida* Oliv. (Hym.: Cynipidae) (PISICĂ & DIACONU,1997).

P. vulnerator behaves like a solitary endoparasitoid of the *C. pomonella* larvae. The female deposits one egg in the body of young caterpillars, prior to their entering the fruit, while the neonate larva remains in latent state until the parasitized caterpillars leave the attacked fruit and build the shelter for pupa formation (COUTIN, 1974).

After their complete development, the parasitoid larvae leave the caterpillars' bodies and weave, inside the host's shelter, a hard, elongated cocoon with various

degrees of pigmentation, inside which ontogenetic development continues up to the adult stage.

The parasitoid's mature larvae leave the host's body when the latter reaches a cephalic capsule width of 1.16–1.56 mm, predominantly of 1.47 mm (45.8%), followed by those of 1.19 mm (only one individual left the host at a cephalic capsule width of 1.56 mm).

This species has been obtained from a large spectrum of hosts, most of them belonging to Lepidoptera – but also from some dipterans (GEIER, 1957; AUBERT, 1969; MEDVEDEV, 1981; BABIDORICH & SHAROV, 1986; MIARTZEVA *et al.*, 1988; ZEROVA *et al.* 1989; TALITZKI & KUSLITZKI, 1990).

In Romania, it has been previously obtained from *Cydia molesta* Busck. (Pătrășcanu, 1968), *Hedya dimidioalba* Retz. (Tortricidae) (PISICĂ & DIACONU, 1997) and *Aporia crataegi* L. (Pieridae) (VARVARA, 1972).

Fam. BRACONIDAE

This is a solitary, ovo-larval endoparasitoid. The female deposits the eggs in the host's egg's vitellus and, 2–3 days later, the neonate larva enters the host's embryo, without destroying it (Coutin, 1974). After the feeding period, the parasitized caterpillar leaves the attacked fruit and builds a rudimentary shelter. The mature parasitoid larva leaves the host's body and weaves a thin, white, parchment-like cocoon, in which it develops into a pupa and later into an adult.

Leaving of the host-caterpillars occurs when the width of their cephalic capsules reaches 0.90–1.40 mm, predominantly 1.08 mm (73.1%).

- A. quadridentata is frequently obtained from different lepidopteran species, especially from Tortricidae, while C. pomonella is one of the most common hosts (Geier, 1957; Pătrășcanu, 1968; Evenhuis, 1974; Evenhuis & Vlug, 1983; Babidorich & Sharov, 1986; Tobias et al., 1986; Miartzeva et al., 1988; Zerova et al. 1989; Talitzki & Kuslitzki, 1990).
- 5. Microdus rufipes NEES. Out of the caterpillars collected from Iași-Șorogari, 33 individuals were destroyed by the parasitoid 3 of them $(2 \ \ \ \ \ \)$ hatched between 6–15.08.1996, 23 individuals $(15 \ \ \ \ \ \)$ between 16.05–29.06. 1997 while, from the remaining 7 we obtained secondary parasitoids. In the sample taken from Iași-city on 16.07.1996, 8 individuals were recorded 3 of them $(1 \ \ \ \ \ \ \)$ emerged between 16–23.08.1996 and 5 $(4 \ \ \ \ \ \)$ between 16–29.06.1997.

Many of the aspects referring to the biology and ecology of this species are similar to those of the above-discussed *A. quadridentata*. Leaving of the hosts' bodies took place when the caterpillars' cephalic capsule attained a width of 1.19–1.47 mm, predominantly of 1.22 mm (64.3%).

Microdus rufipes is a polyphagous species, known from several Lepidoptera species, most of them belonging to the Tortricidae (Geier, 1957; Pătrășcanu, 1968; Babidorich, & Sharov, 1986; Tobias *et al.*, 1986; Miartzeva *et al.*, 1988; Zerova *et al.* 1989; Talitzki & Kuslitzki, 1990).

Fam. PERILAMPIDAE

6. Perilampus tristis MAYR was obtained only from Iași-Șorogari, as a larval, solitary and secondary parasitoid of the 3 species of larval endoparasitoids – Pristomerus vulnerator PANZ., Ascogaster quadridentata WESM. and Microdus rufipes NEES.

Perilampids develop by hypermetamorphosis. The female deposits the eggs on the surface on the plant's organs (leaves, fruits, branches) and, from them, a larva (known as planidium) hatches. It has a high mobility and it is actively looking for caterpillars at the feeding place or at the place of pupation. It can develop as a primary ectoparasitoid on the caterpillars. If a primary parasitoid larva is present in the caterpillar's body, the planidium larva enters the caterpillar's and then, the primary parasitoid larva's bodies. It remains there in latency, until the primary parasitoid reaches the stage of mature larva. In this stage, the planidium larva leaves the host's body, molts and evolves into a typical hymenopteran larva, which develops as a larval ectoparasitoid (Gibson, 1993).

In this species, the planidium larva becomes a larval ectoparasitoid of the three primary parasitoids after they weave their cocoons.

Special mention should be made of the fact that some *P. tristis* females deposited their eggs inside the cocoons they hatched from, on the host's unconsumed remains, new planidium larvae thus resulting.

The species is known as a secondary parasitoid on some ichneumonid and braconid species, including *P. vulnerator*, *A. quadridentata* and *M. rufipes* (GEIER, 1957; ZEROVA, 1989; BOGENSCHÜTZ, 1991).

The species and the entire host-parasitoid relationships are new for the Romanian fauna.

Fam. EULOPHIDAE

7. Baryscapus talitzkii Kost. is a larval, gregarious endoparasitoid obtained from Liotryphon crassisetae Thoms. On 10.08.1996, 5 ? ? and 14 ? ? were obtained from an ichneumonid larva, collected on 15.07.1996 from Iaşi-Şorogari.

The species was described in the Republic of Moldavia, having been obtained from a tortricid larva on an apple tree (Kostjukov, 1978) and revised by La Salle (1986) and Graham (1991), who mentions that this species was obtained in France by P. Du Merle, from *Scambus colobatus* Grav. or *S. elegans* Woldst. larvae

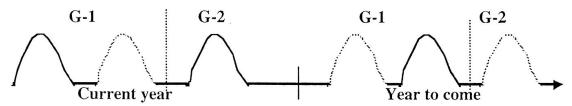


Fig. 1. Scheme of Cydia pomonella's biological cycle under the normal climatic conditions of Iași.

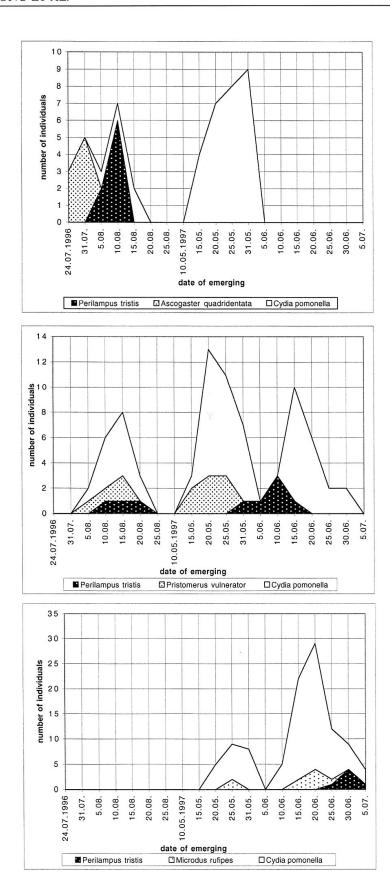


Fig. 2. Dynamics of the appearance of *Perilampus tristis* adults.—a (above): out of *Ascogaster quadridentata* obtained from *C. pomonella* collected on 5.07.1996 - Iaşi-Şorogari. — b (middle): out of *Pristomerus vulnerator* obtained from *C. pomonella* collected on 15.07.1996 - Iaşi-Şorogari. — c (below): out of *Microdus rufipes* obtained from *C. pomonella* collected on 7.08.1996 - Iaşi-Şorogari.

(Hym.: Ichneumonidae). Although the individuals recorded by us are slightly different, especially regarding the antenna's colour and the size of the body, we consider them as belonging to this species.

The species is new for the Romanian fauna, and the host-parasitoid relationship is new to science.

The dynamics of C. pomonella and parasitoid adults apparition

Under the climatic conditions of Iaşi, characterized by an average annual temperature of 9.6 °C, the biological cycle of the codling moth shows an interesting peculiarity (DIACONU *et al.*, 1997). Thus, analysis of the hibernating caterpillars (Fig. 1) reveals a curve with two flight peaks, clearly separated in time (G-1). From the adults belonging to the first flight peak results the flight of the following generation (G-2) of the same year and, from this one, the second flight peak of G-1 of the next year. From the adults of the second flight peak of G-1, results the first flight peak of G-1 of the next year.

The apparition of *C. pomonella* adults resulting from the caterpillars collected in 1996 coincided – to a great extent – with their natural flight, recorded at the Atra-POM traps. At the same time, the evolution of the biological cycle presented in Fig. 1, is confirmed. Thus, from the caterpillars collected on 5.07.1996, resulted the flight curve of the same year G-2, and also the first flight peak of the G-1 of the following year (Fig. 2a). From the caterpillars collected on 15.07.1996 also resulted the second flight peak of the G-1 of the next year (Fig. 2b). From those collected on 7.08.1996, resulted only the two flight peaks of the G-1 of the following year (of which the second was better represented) (Fig. 2c).

That from a certain sample we obtained adults that formed 2 or 3 flight peaks, is mainly due to the caterpillars' different age at the time of sampling.

By correlating the dynamics of the adult hosts apparition with that of the primary internal and secondary adult parasitoids, we reached the following conclusions:

- the *Pristomerus vulnerator* (Fig. 2b) and *Microdus rufipes* adults (Fig. 2c) appear usually when the maximum of the host's apparition is recorded;
- the apparition of *Ascogaster quadridentata* adults (Fig. 2a) begins a few days before that of the host and ends during the first half of the host's apparition curve; the *Perilampus tristis* adults (Fig. 2a,b,c) start to appear towards the end of the flight curve of the primary parasitoids from which they come, and continue to appear after the end of their host's period of apparition.

The contribution of primary parasitoids to the limiting of the host *C. pomonella* populations for each sampling date is presented in Tab. 2.

First and foremost, although the two sampling sites are not far from one another (about 1 km), big differences occur between the levels of partial and total parasitization. Thus, in Iași-Șorogari the percent of parasitization was 22.73–43.75 %, in the Iași-city the highest value recorded was 16.39 %. A possible explanation might be the higher sensitivity of the parasitoid hymenopterans to the noxious gases in the city.

The most important species of this parasitoid complex are *Pristomerus vulne-* rator, *Ascogaster quadridentata* and *Microdus rufipes*. *Pristomerus vulnerator* is the most important, both by its presence and by the higher values of the parasitism ratio.

Tab. 2. Primary parasitoids obtained from the active larvae of <i>C. pomonella</i> and their role in the limita-
tion of host populations.

No	. Locality	Date of collection	No. of collected	Primary parasitoids obtained Ichneumonidae Braconidae								
			caterpillars	No.	%	Total %	cr %	pu %	vu %	Total %	qu %	ru %
1.	Iași-	5.07.96	160	70	43.8	31.9	-	3.8	28.1	11.9	10.0	1.9
	Şorogari	15.07	154	35	22.7	14.9	1.9	-	13.0	7.8	4.5	3.3
		1.08	75	27	36.0	13.3	-	-	13.3	22.7	12.0	10.7
		7.08	206	62	30.1	12.6	0.5	2.9	9.2	17.5	10.2	7.3
		20.09	26	10	38.5	15.4	-	-	15.4	23.1	15.4	7.7
	TOTAL		621	204	32.9	18.4	0.7	1.9	15.8	14.5	9.2	5.3
2.	Iași-city	16.07	61	10	16.4	3.3	-	-	3.3	13.1	-	13.1
		25.07	112	6	5.4	4.5	-	-	4.5	0.9	0.9	-
	TOTAL		173	16	9.3	4.1	-	-	4.1	5.2	0.6	4.6

 $cr = Liotryphon\ crassisetus\ Thoms.$

pu = *Liotryphon punctulatus* RATZB.

vu = Pristomerus vulnerator PANZ.

qu = Ascogaster quadridentata WESM.

ru = Microdus rufipes NEES

As a secondary parasitoid, *Perilampus tristis* recorded quite high values of the parasitism ratio, for all three hosts obtained from the samples taken from Iași-Șorogari. Thus,

- 4 of the 5 samples were taken from *Pristomerus vulnerator* (Fig. 3a), the average value of parasitism recorded being 18.4%. The highest value (45%) was recorded with the sample taken on 15.07.1996, when 9 ichneumonid cocoons from a total number of 20 were parasitized;
- in the case of *Ascogaster quadridentata* (Fig. 3b), the highest ratio of parasitized individuals (66.7 %) was recorded in the sample taken on 7.08.1996, when 14 of the 21 cocoons were parasitized; the average value recorded, of 43.9 %, shows that this host is preferred by *P. tristis*;
- in the case of *Microdus rufipes* (Fig. 3c), 7 individuals were found in the samples taken on 1. and 7.08.1996, with an average parasitism ratio of 21.2%, the highest value recorded was 40% in the sample taken on 7.08.1996.

The absence of this species in the samples taken from Iași-city might have the same cause as the low activity of the primary parasitoids – i.e., the presence of noxious gases.

RÉSUMÉ

L'élevage des chenilles actives (nourriteuses) du carpocapse *Cydia pomonella* L., collecteés en 1996 dans deux écosystèmes à Iași-Șorogari et Iași-ville (Roumanie), a permis d'obtenir 5 espèces d'hyménoptères parasitoïdes primaires: *Pristomerus vulnerator* PANZ., *Liotryphon crassisetus* THOMS., *Liotryphon punctulatus* RATZB. (Ichneumonidae), *Ascogaster quadridentata* WESM. et *Microdus rufipes* NEES (Braconidae) ainsi que deux espèces de parasitoïdes secondaires: *Perilampus tristis* MAYR. (Perilampidae) and *Baryscapus talitzkii* (KOST.) (Eulophidae). *P. vulnerator* est le parasitoïde le plus important tant par sa fréquence que par le taux de parasitisme (9,2–28,1% à Iași-Șorogari et 3.3–5.5% a Iași-ville). En ce qui concerne *P. tristis*, cette espèce a été obtenue à partir de *P. vulnerator*, *A. quadridentata* et *M. rufipes*, l'hôte préféré étant *A. quadridentata* avec un taux parasitaire atteignant jusqu'à 66,7% à Iași-Șorogari.

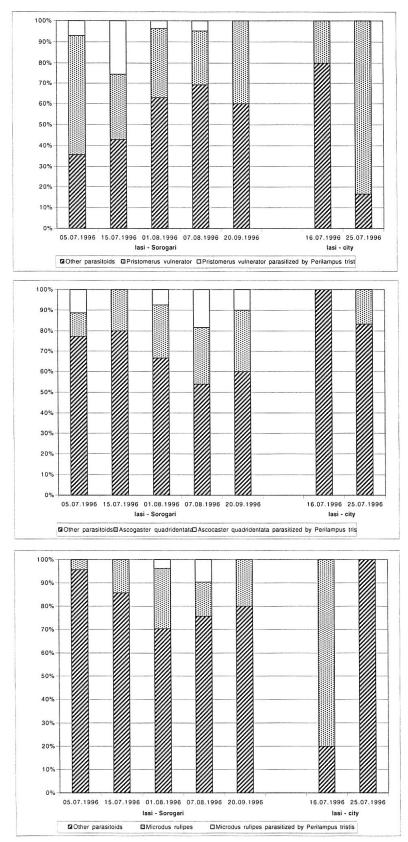


Fig. 3. *Perilampus tristis.*— a (above): from *Pristomerus vulnerator* within the parasitoid complex of the codling moth - Iași - 1996. — b (middle): from *Ascogaster quadridentata* within the parasitoid complex of the codling moth - Iași - 1996. — c (below): from *Microdus rufipes* within the parasitoid complex of the codling moth - Iași - 1996.

REFERENCES

- AUBERT, J.-F. 1969. Les ichneumonides ouest-paléartiques et leur hôtes. 1. Pimplinae, Xoridinae, Acaenitae. Ed. Quatre Feuille, Alfortville, France, 302 pp.
- Babidorich, M.M. & Sharov, A.A. 1986. Coherence of seasonal cycles of the codling moth *Laspey-resia pomonella* L. (Lepidoptera, Tortricidae) and its parasites in Moldavia (in Russian). *Ento-mol. Obozr.* 65(3): 470–478.
- BOGENSHÜTZ, H. 1991. Eurasian Species in Forestry. *In*: VAN DER GEEST, L.P.S. & EVENHUIS, H.H. (Eds.). Tortricid Pests Their Biology, Natural Enemies and Control, vol. 5: pp. 673–709. *In*: HELLE, W. (Ed. in chief). *World Crops Pests*. Ed. Elsevier, Amsterdam.
- COUTIN, R. 1974. Parasites du Carpocapse. OILB/SROP, Brochure nr. 3: 23-28.
- DIACONU, A., ISAC, E. & GHIUTA, I. 1977. On the biology of *Cydia pomonella* (Lep.: Tortricidae) (codling moth) in the climatic conditions of Iaşi (in Rom.). *Lucr. St., ser. Agr., Univ. Agr. Med. Veter. Iasi.* 40: 348–353.
- EVENHUIS, H.H. 1974. Hyménoptères parasites des Tordeuses aux Pays-Bas. *OILB/SROP*, *Brochure nr. 3*: 53–59.
- EVENHUIS, H.H. & VLUG, H.J. 1983. The hymenopterous parasites of leaf-feeding apple tortricids (Lepidoptera, Tortricidae) in The Netherlands. *Tijdschr. Entomol.* 126(6): 109–135.
- FITTON, M.G., SHAW, M.R. & GAULD, I.D. 1988. Pimplinae Ichneumon-Flies Hymenoptera, Ichneumonidae (Pimplinae). In: BARNARD, P.C. & ASKEW, R.R. (eds), *Handbkook for the Identification of British Insects*, Vol. 7, Part. I, 110 pp. Dorset Press, London.
- GEIER, P. 1957. Observation sur les parasites du Carpocapse (Cydia pomonella) près de Genève. *Revue Suisse Zool.* 64: 497–525.
- GIBSON, A.P.G. 1993. Superfamilies Mymarommatoidea and Chalcidoidea. *In*: GOULET, H. & HUBER, T.J. (Eds.). *Hymenoptera of the world: An identification guide to families*, pp. 616–617. Agriculture Canada Publication.
- Graham, M.W.R. de V. 1991. A reclassification of the European Tetrastichinae (Hymenoptera: Eulophidae): revision of the remaining genera. *Mem. Amer. Entomol. Inst.* 49: 322 pp, Gainesville, Florida, USA.
- Kostjukov, V.V. 1978. Podsem 5. Tetrastichinae. *In*: Medvedev, G.S. (ed.), *Opredelitel' Nasekomykh Evropeyskoy Chasti SSSR. Tom. III. Pereponchatokryly. Vtoraya Chast'*, pp. 430–467. Nauka, Leningrad.
- LA SALLE, J. 1986. Notes on Tetrastichinae types in the Zoological Institute, Leningrad (Hymenoptera: Eulophidae). *Proc. Entomol. Soc. Wash.* 88(3): 599–603.
- Medvedev, G.S. et al. 1981. Opredelitli Nasecomâh Evropeiscoi Ciasti SSSR. Pereponciatocrâlâe. T. III, Cs. 3, Ed. Nauka, Leningrad, 688 pp.
- MIARTZEVA, S.N., DURDÂEV, S.K. & SAPARMAMEDOVA, N.K. 1988. Shodstovo i razliciia kompleksov parazitov Grapholitha funebrana Tr., Laspeyresia pomonella L. (Tortricidae) v sadah Turkmenistana i iuga evropeiskoi ciasti SSSR. Verh. SIEEC XII, Kiew, 25–30.Sept.1988, pp. 204–206.
- PĂTRĂȘCANU, E. 1968. *Insecte dăunătoare mărului din Regiunea Iași și dușmanii lor naturali* (rezumatul tezei de doctorat). Univ. "Al.I.Cuza" Iași.
- PISICĂ, C. & DIACONU, A. 1997. The primary parasitoids of the Ichneumonidae (Hymenoptera) family obtained from the tortricids (Lepidoptera: Tortricidae) injurious to the fruit trees (I). *Bul. inf. Soc. lepid. rom.* 8(3–4): 281–289.
- TALITZKII, V. & KUSLITZKII, V.S. 1990. *Paraziticeskie pereponciatokrâlâe Moldavii (Katalog)*. Ed. Cartea Moldovenească, Chişinău, 304 pp.
- TOBIAS, B.I., BELOKOBILSKIJ, C.A. & KOTENKO, A.G. 1986. Opredelitelî nasekomâh Evropeiskoi ciasti SSSR (Sem. Braconidae). 3: Ciasti 4, Nauka, Leningrad, 509 pp.
- VARVARA, M. 1972. Insecte dăunătoare prunului din județul Iași și dușmanii lor naturali (rezumatul tezei de doctorat). Univ. "Al.I.Cuza" Iași.
- ZEROVA, M.D., MELIKA, J.G., TOLKANITZ, V.I. & KOTENKO, A.G. 1989. Annotirovannâi spisoc nase-comâh-parazitov listovertoc povrejdlaiușcih iablonî na iugo-zapade Evropeiscoi ciasti CCCR. Inform. *Bull. EPS IOBC*. 28: 7–68.

(received January 15, 1999; accepted after revision October 20, 1999)